Transitlink eVoucher System Step-By-Step Redemption Process

1. When can students redeem the evouchers?

Students can only redeem the evouchers from the 28th of the current month to the 10th of the next month.

2. Where to redeem the vouchers?

Students can choose to redeem the evoucher at any Transit Link Ticket Offices located at selected stations or through the Transitlink Add Value Machines.

For students who wish to purchase concession passes by using the evoucher and topping up the difference on their own, this can only be done at the Transit Link Ticket Offices.

(a) Through Transit Link Ticket Office

Transit Link Ticket Offices are located at selected stations. Please refer to Annex or Transit Link's website for the list of Ticket Offices and their operating hours. Please do not approach the SMRT or SBS Transit's Passenger Service Centre to redeem the evouchers.

Transit Link Ticket Office











To redeem the evoucher

- Please produce your Student Smart Card (SSC) to the TransitLink officer
- Inform the officer that you would like to redeem a evoucher granted by your school. If you wish to purchase a concession pass (e.g. Bus Concession Pass), please inform the TransitLink officer as early on the type of concession pass you to wish to purchase.
- If a evoucher is found, the TransitLink officer will proceed to top up/encode the value/concession pass into your card
- For students who wish to purchase a concession pass on your own, you will be required to pay the balance after the evoucher is offset against the cost of the concession pass.

(b) Through Transitlink Add Value Machines (AVMs)

Please note that the Transitlink Add Value Machines (AVMs) are coloured Purple and found in selected locations only. It is <u>not</u> the silver-coloured ticket machines found in all train stations.









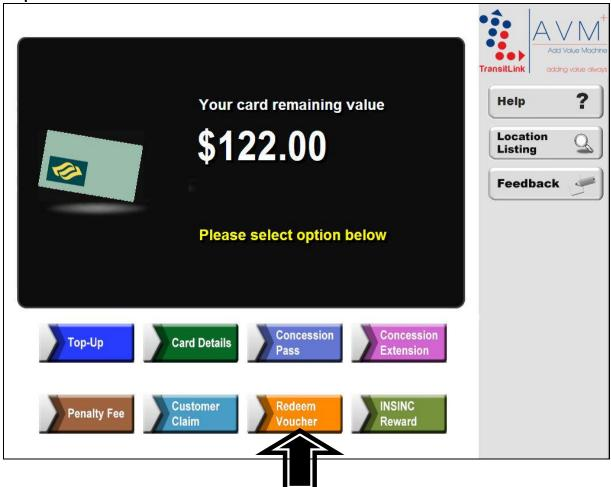
Please refer to Transit Link website http://www.transitlink.com.sg/PSdetail.aspx?ty=art&Id=29 for the location of the AVMs. Alternatively, you can download the free smartphone app (search for "Transitlink Mobile Services") for iPhone and Android devices.

3. How do students redeem the evouchers through the Transitlink Add Value Machines?


Step 1: Place the card on the reader



Step 2: Choose the "Redeem Voucher" button

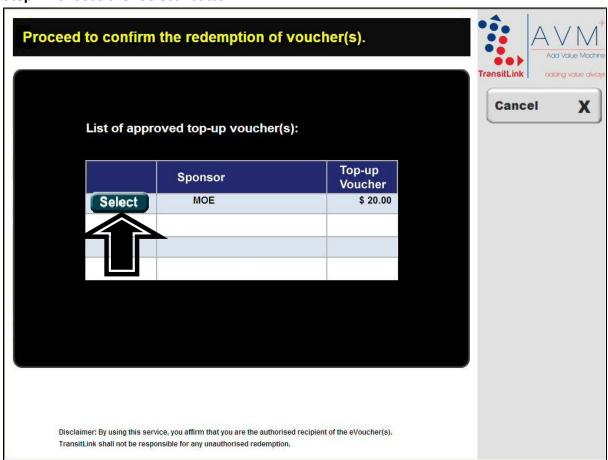


Step 3: Select "Transport Voucher" button

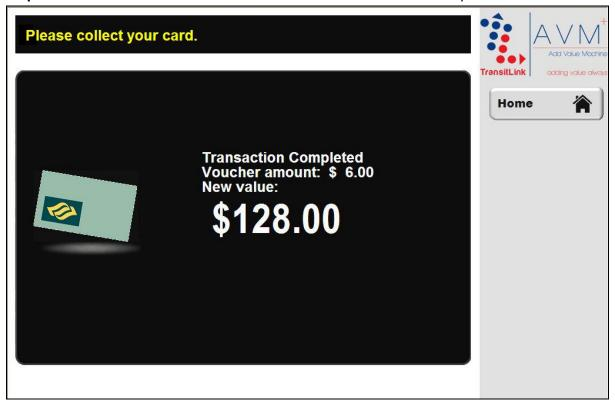


For students who are not redeeming for Concession Passes

Step 4: Choose the "Select" button



Step 5: Check that the new value is correct. Collect the card and receipt.



Ticket Offices (West Area)

Location	Operating Hours			
	Weekdays	Saturdays	Sundays	Public Holidays
Boon Lay Interchange	0800 - 2100			
Bukit Batok Station `	1200 - 1930			
Bukit Merah Interchange	1200 - 1930			
Clementi Station	0800 - 2100			
Jurong East Station	1200 - 1930			
Lakeside Station	1200 - 1930			
Outram Park Station	1200 - 1930			
Tanjong Pagar Station	1200 - 1930	1200 - 1800		Closed

^{*} Ticket Office will be closed for meal break from 1545 to 1645 hrs